Search Results

Summary

Searched for: triang

In index(es) : H:\KS_Scan_Library\MasterIndex.pdx : 52 document(s) with 325 instance(s) Results

: 7/17/2017 9:29:30 PM Saved on

File : 1999-09_EvolutionaryPathClass_scan.pdf

: Evolutionary Path Class Title Subject : Questions and Answers : MCEO Freedom Teachings Author

Keywords:

Page: 37



shapes, let"s say, triangles and square things-they were pointing at one direction, and

File : 1999-12_MilleniumRoundup_scan.pdf

Title : Millenium Roundup - Handbook

Subject : The Voyagers Project Millenial Preparation Workshop

Author : MCEO Freedom Teachings - Ashayana Deane

Keywords:

Page: 14

Gates: The Bermuda Triangle, Secret Bases and Montauk Project, Atlantian Temple Sights, the Miami

Page: 21

b from their Bermuda Triangle base, to Montauk, NY, to Miami Circle, FL, to Sarasota,

Page: 25

Gruber "" Bermuda **Triangle....-**;;···· 60 0 C E AN ~~..L+~==;..,.+.:-:::

File : 2001-05_SecretsOfLemuriaTranscript_scan.pdf

Title : Secrets of Lemuria (transcript)

Subject : Partial transcript for Kauai workshop

: MCEO Freedom Teachings Author

Keywords:

Page: 7



we"ll actually it"s **triangular**. The others build frequency and it shoots it up into

File : 2001_MastersTemplarStewardshipManual_scan.pdf

Title : Masters Templar Stewardship - Manual

: Templar Stewardship (without roman numeral pages, so pg numbers should be correct or very close) Subject

: MCEO Freedom Teachings Author

Keywords:

Page: 107



tetrahedron is a triangular pyramid with 4 plane faces). All manifest things have

File : 2002_DanceForCommonHandbook_scan.pdf

Title : Dance For Series - Handbook

Subject : Common handbook for all ten associated Workshops (March "02 - Aug "03)

Author : MCEO Freedom Teachings - Ashayana Deane

Keywords:

Page: 96

tetrahedron is a **triangular** pyramid with 4 plane faces). All manifest things have natural

Page: 270

them into the triangle\$ below PN1 +2;+3 PN4+5+6 PN 7+

Page: 275

totals in the triangles below the spheres are a snapshot, at one point in

the totals in **triangles** across from left to right. The first triangle (extreme

ight. The first triangle (extreme left) represents your life start position and the

to movement in **triangle** 2, and to a higher score, indicating the progress made

Soul direction. So, triangle 2 is a bit like your current progress report. Triangles

vurrent progress report. Triangles 3 and 4 indicate both the level of awareness you

see which particular **triangle(**s) contains the highest score. If triangle 1 is the

highest score. If triangle 1 is the largest score then: This shows that you

Page: 276

allow it. If **triangle** 2 is the largest score then: This shows that the

w If the second triangle is highest, then a time of great transition is indicated;

truly are. If **triangle** 3 is the largest score then: This shows that your

better, potentials. If **triangle** 3 is the highest score you have really begun to

vat last. If triangle 4 is the largest then: Both "you" and your

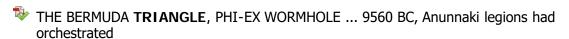
File : 2002_VoyagersII_scan.pdf

Title : Voyagers II - Secrets of Amenti

Subject : Freedom Teachings Author : Ashayana Deane

Keywords:

Page: 339



Page: 341

THE BERMUDA TRIANGLE, PHI-EX WORMHOLE ... Free Masons, Hyksos and related factions

the "Bermuda Triangle." The Zeta races began surveillance of Earth territories and were

File : 2003-08_DanceForJoy2Transcript_scan.pdf

Title : Dance for Joy 2 (workshop transcript)

Subject : Transcript for Dance For Joy 2 Workshop (Andorra, First HeThaLOn peak)

Author : MCEO Freedom Teachings

Keywords:

Page: 51

was atom, and the triangle vortices. These two pulled apart. These were reversed, pulled through

it from here first triangulated that way, then it was run from the - it

there? Once that triangulation was formed, the base of the pyramid was formed. The

Page: 64

Activating the Adhrana **Triangulation** (Can be done in groups, with or without RRT

Page: 66

the 3-point **triangular** tube of Heliotalic light, called the Adhrana Triangulation, grows brighter

called the Adhrana **Triangulation**, grows brighter and stronger with Heliotalic intensity. INHALE a final

🔖 of the Adhrana Triangulation. Return to gentle Lotus Breathing from the AzurA and imagine,

point ofthe Adhrana Triangulation now expands to become a small eye-ball-sized sphere,

Optic Chasm Adhrana **Triangulation** point flashes quickly an image of the Mahadra-Adhrana Code,

Page: 68

Activating The Adhrana **Triangulation** and PART B: Releasing The Solar Cross Orion Implant-Clearing

Page: 76

to find The **triangulations**, to find where it was. But once it was there

Page: 81

was activating The Adhrana triangulation, that is preparing for The release of The Adhrana band

Page: 85

through The Adhrana **triangulation**, and it twisted The optic nerve situation, between The eyes,

Page: 96

wall sorts of triangulations that form, by The way, from these, smaller ones that

lots of little **triangulations** that connect other sites into these main sites. But these

Activating The Adhrana **Triangulation**, PART B: Releasing The Solar Cross Orion Implant-Clearing The

Page: 101

Page: 99

Activating The Adhrana **Triangulation**, PART B: Releasing The Solar Cross Orion Implant-Clearing The

File : 2004-04_Kathara23-Manual_scan.pdf

Title : Kathara Levels 2 & 3 Foundations - Manual

Subject : Awakening the Living Lotus, Healing Facilitation Through Crystal Body

Alignment

Author : MCEO Freedom Teachings - Ashayana Deane

Keywords:

Page: 79

In Brain Adhrena **Triangulation** . Adhrana 1~--~~~"--->,;~~~--.;.J DDNN- 4L PoDckN--45 Density-4

through /Idhrana.**Triangulation** In center Brain, 6~ chakra, Nasal Vagus nerve. Hare 1m

Page: 88

1 base- equilateral **triangles** 1. Bi Veca Merkaba Fields are Sets of 2

Page: 160

<section-header> In Brain Adhrana **Triangulation** Adhrana ~• ~:::;:,~_s~,..---~lli~!!J!..-_j· DDNN- 4L

<section-header> l through Adhrana.**Triangulatlori** In center Brain, 6∼ chakra, Nasal Vagus nerve. Hara #

Page: 329

within the Adhrana **Triangulation** and Hypothalamus regions of your physical brain, as well as

in the Adhrana **Triangulation** and Hypothalamus now replicate to form 2 sets of 3

File : 2004_APindex_scan.pdf

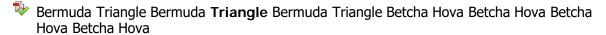
Title : Index of AP publications through 2003 Subject : Index reference for early printed materials

Author : MCEO Freedom Teachings

Keywords:

Page: 14

Agenda Two Bermuda **Triangle** Bermuda Triangle Bermuda Triangle Betcha Hova Betcha Hova Betcha Hova



Bermuda Triangle Bermuda **Triangle** Betcha Hova Betcha Hova Betcha Hova Betcha Hova

File : 2005-01_KethradonAwakening_scan.pdf

Title : Kethradon Awakening - Handbook

: Indigo India and the Kethradon Awakening Starburst 13 and the Gifts of Subject

Rama

: MCEO Freedom Teachings - Ashayana Deane Author

Keywords:

Page: 3



Budhara Pacific Wormhole **Triangulation** May · 2004 triggers Starburst Response Eckasha Reuche Pillar GateFile : 2005-03_KeysMasteringAscension_scan.pdf

Title : Keys for Mastering Ascension

Subject : Kathara Team Module studying the Veca codes

: MCEO Freedom Teachings Author

Keywords:

Page: 16



the "Adhrana **triangulation")**, The process of Personal Induction, and subsequent embedding, is a

File : 2005-10_WhispersRashaReishATranscript_scan.pdf Title : Whispers of the Rasha ReishA (workshop transcript)

: Partial transcript for the Whispers Ws (where upstep to HaaTUrs occurred) Subject

: MCEO Freedom Teachings Author

Keywords:

Page: 26



this set of **triangles** here is actually representative of a flat picture of two

: 2006-04_TwoMoonsRisingDiary_scan.pdf File

Title : Two Moons Rising - Diary

Subject : Workshop Diary

: MCEO Freedom Teachings - Ashayana Deane Author

Keywords:

Page: 2



anatomy including the **Triangular** projection Tunnel (front of face), the Sadhi SAta sphere



: 2006-10_SacredSexClass_scan.pdf File

Title : Sacred Sex Class

Subject : Questions and Answers Author : MCEO Freedom Teachings

Keywords:

Page: 62



we merald curved-edged **triangle** at the center of the Tri-V eca called the

File : 2007-04_KRYSTarAwakeningTranscript_scan.pdf

Title : KRYSTar Awakening (workshop transcript)

Subject : Full transcript for April 2007 Workshop (right after the murder of SOL)

Author : MCEO Freedom Teachings

Keywords:

Page: 14

Borja time rip **triangulation**. They were warned not to use it, because if they

Page: 31

was supposed to triangulate over into Sol, in order to support Sol with this

Page: 88

their time rip **triangulation**. Part of what they were doing, is they were trying

Page: 115

by did with their triangulation pulse. They forced those gates closed. They were trying to

File : 2007-09_GodWorlds_scan.pdf

Title : Exploring the God Worlds - Handbook

Subject : Stair step creation

: MCEO Freedom Teachings - Kathara Team Author

Keywords:

Page: 59



based on a **triangle**) creates a more sophisticated form of Merkaba, referred to as

File : 2007-09_GreatestLoveStoryDiary_scan.pdf

: The Greatest Love Story - Diary Title

Subject : The Greatest Love Story - Workshop Diary

: MCEO Freedom Teachings Author

Keywords:

Page: 3



LA-estakh"i Wormhole **Triangulation** activation) allowing for more Ascension options for some of the

File : 2007-11_AmsterdamClass_scan.pdf

Title : Amsterdam Class

Subject : Multiple Choice Questions and Answers

Author : MCEO Freedom Teachings

Keywords:

Page: 59

5:6:6 triangulation? • The ones from the Wesedak Matrix Black Hole System

5:6:6 triangulation. It is an alignment between the gates here, the Milky

Amsterdam. • This triangulation helped to hold Earth hostage, and it is run through

\$\frac{1}{2}\$ 6:6:6 **triangulation** kept also the Sun locked into the Procyak-MilkyWayFalse Memory

6:6:6 **triangulation**, we have mutations at our C-Suns and C-Seals:

Page: 62

5:6:6 triangulation was released while the Keepers of the Crystal Core-with

Page: 64

6:6:6 triangulation in the grids. 11. The Four Crystal Hearts of AquA"elle:

Page: 65

5:6:6 triangulation-our link to Urtha (c) Codes ofthe Aurora Safe

Page: 66

\$\frac{1}{2}\$ 6:6:6 **triangulation?** (a) The opening ofthe Aurora Safe Zones in the

File : 2007-11_JesheauCodesDiary_scan.pdf Title : Legacy Freedoms Jesheau Codes - Diary

: Legacy of the Lost, Freedoms of the Found, the Milky Way Mysteries, Halls of Records and the Jesheau Codes - Workshop Diary Subject

: MCEO Freedom Teachings Author

Keywords:

Page: 3

5 6-6-6 **Triangulation**, the Procyak False Memory Matrix, the Bloom of Doom, the

Page: 4

on the 666-triangulation that plugs into the fallen Apollyon, Abbadon and the Sagittarius

of unplugging this triangulation, allowing the opening of the Four Krystal Hearts of Aquaelle

of the 666- **Triangulation**, all of us will be able to be progressively reunited

File : 2007-11_LegacyOfLostTranscript.pdf

Title : Legacy of the Lost (Amsterdam workshop transcript)

Subject : Legacy of the Lost, Freedoms of the Found, the Milky Way Mysteries, Halls

of Records and the Jesus Codes

Author : MCEO Freedom Teachings

Keywords:

Page: 215

- and there"s a triangulation called the 6:6:6 triangulation that you will see
- 6:6:6 triangulation that you will see when we look at the maps;
- the key-this **triangulation-**and I believe it runs through-where did it go
- later, but this **triangulation** has literally helped to hold this planet hostage, and it's
- 6:6:6 triangulation in the grid set here. One runs through Paris; it

Page: 279

it"s literally a triangulation that runs between here, Brussels, and Paris and it"s a

Page: 284

the called a Bourgha **Triangulation** that runs through from the center of the Milky Way

Page: 296

but they won"t triangulate anymore. It"s going to shut down a whole bunch ...

Page: 298

- w not going to triangulate and that shuts down most of the power, because it's
- it"s actually a **triangl**e grid and I"ve actually seen it someplace, where somebody has
- w drawn out, like triangles all over. .. like running the maps of the planet.
- that. It"s like **triangles** all over the place, all interconnected triangles, kind of like
- place, all interconnected triangles, kind of like lizard skin, or snake skin." It"s the

File : 2007_12TribesVol1_scan.pdf
Title : 12 Tribes Vol 1 transcript

Subject : scan of the 12 Tribes Volume 1 binder

Author : MCEO Freedom Teachings

Keywords:

Page: 44

the Tri-Matrix **Triangulation**. It"s a triangulation of time-rips. Time-rips are different

Triangulation. It"s a triangulation of time-rips. Time-rips are different than portals. They

to run the **Triangulation** of the 3 matrices- but this place ... is Mecca

Page: 46

of the Bourgha **Triangulation** that will run through Threshold that need to be done

Page: 51

vunning with the **Triangulation** currents It splits the chakra seal in half, it splits

Page: 53

them, coming in **Triangulation** beams coming in from two different directions, one is coming

Page: 69

by the Bourgha **Triangulation**. The The MCEO Freedom Teachings® Series Presented by Adashi

Page: 73

2 pulses, the **Triangulation** pulse that they had sent to try to take back

Page: 74

Bourgha Matrix, the **Triangulation** pulses, and these are what"s going to be progressively coming

Page: 91

thrust, using the **Triangulation** from the Bourgha Matrix. At this point because of the

Page: 95

with the triangulation that goes back down under and connects in with the

some kind of triangulation here and this gate is where Spanner-? plugs in over

of connection that triangulates down under into the core then comes back up one

ware opening a triangulation through the Aquifers, a triangulation of tunnels. It could be

the Aguifers, a **triangulation** of tunnels. It could be very interesting. They will probably Page: 180 points in a triangulation to Shala-13/Shalon-7, all right? So this is piece in the triangulation of Core Urtha Gates that would be the Ruta-15, Page: 273 Bourgha Time-Rip **Triangulation**. They"ve been throwing certain types of frequency beams, latching into Page: 274 to block their triangulation and it's going to turn the 2 points that are Page: 278 potentialities of a triangulation. Over many, many Billions of Years when did they finish they finished the triangulation and I believe it was during the 9,562 BC thing Bourgha Time-Rip Triangulation." This is why they can generate so much current because the Time-Rip **Triangulation** through. So, there"s nothing in a single system-like our Page: 281 here with the **Triangulation** and the whole bit. They"re sitt"n ducks-the Green side-Page: 297 the Time-Rip **Triangulation**, where they started to form a T ri-Matrix Antithat formed a triangle. One arm of the triangle, let"s say, went in from arm of the triangle, let"s say, went in from Bourgha into the WEsaLA matrix. part of the **triangulation**. Another part went from Bourgha over to the WEsaLA Matrix pening the full **triangulation**. They were defeated in the last year in this particular 🦤 of the Bourgha **Triangulation**. So it did indeed open the E-Umbi lock fully, 🔖 they"re running the **Triangulation**. It goes from the E-Umbi lock here, I believe, Page: 298 they"re beginning the **Triangulation** and the Wesedraks weren"t fallen when this all started. The Page: 345 through the Bourgha triangulation is hooking into our Threshold Spiral. But what is going Page: 346

to the Bourgha **triangulation**. The MCEO Freedom Teachings® Series Presented by Adashi MCEO

Page: 347 on the Bourgha triangulation. You have Bourgha Matrix here. They send one down to Page: 438 Bourgha Time-Rip **Triangulation** which they had a triangulation of running through the Wesedrak they had a triangulation of running through the Wesedrak Fallen Wesedrak Matrix, they had 🔖 arm of their triangulation. The other ran into our system from Belletrix and Telos together into a triangulation that was- they were trying to run a Tri-Matrix this Time-Rip **Triangulation** to allow for full development of the Threshold technology. So Page: 443 by of an isosceles triangle shape. Never have seen one of those hanging in the Page: 444 the nasty red **triangle** that was happening in the middle of the space. And Page: 452 Bourgha Time-Rip **Triangulation** to create the Hibernation Zones. So they took the Time-Page: 455 by did with the Triangulation pulses that they compacted the Gates with. Now I'm going Page: 533 of, let"s say, triangles. If you areyou form a triangle energy vou form a **triangle** energy with your self in Rash aLAe with your Trainer a circle of triangles around the white Llama, just so we can establish coherence Page: 535 a three-way **triangulation** with no hands free Now, once you have your triangulation you have your triangulation with your Trainer and your Advisor, inhale and hold here inside of your triangulation then expands outward around you, forming a pale yellow vou, as a triangulation, upward through this tunnel of pale yellow-silver light. And their Advisor-Trainer triangulations. And notice also that there is a massive pale yellowshafts around each triangulation. Release the hand-triangulations now. Just let your hands

Release the hand-**triangulations** now. Just let your hands relax and notice that as

relax

File : 2007_12TribesVol2_scan.pdf
Title : 12 Tribes Volume 2 transcript

Subject : 12 Tribes Volume 2 scan of the binder

Author : MCEO Freedom Teachings

Keywords:

Page: 5

valled the Bourgha triangulation.lt"s a time rip triangulation. It"s all plugged into Montauk

va time rip triangulation. It"s all plugged into Montauk and all of that kind

Page: 41

called the Bourgha **triangulation-** that is this triangle shaped, isosceles triangle shaped thing. Over

that is this **triangle** shaped, isosceles triangle shaped thing. Over things, this is our

triangle shaped, isosceles triangle shaped thing. Over things, this is our Eckasha inside of

valled the Bourgha triangulation set-up. Now when we come over here, we"re in

that is a triangulation that was called the Bourgha time rip triangulation. And that

Bourgha time rip **triangulation**. And that was the beginning point of what later became

Page: 73

Bourgha time rip **triangulation**, and from there the Metatronic systems were plugged in to

Page: 153

again form a Triangulation where we will have one person that is from the

we"ll form a **Triangulation**. In a moment we"ll have a Spark that will come

Page: 154

Freeter in your **Triangulation**. And you will form a Triangulation, so each one of

🗫 will form a **Triangulation**, so each one of you will be part of a

part of a **Triangulation** and stay within the shield. And we are going to

ware in your **Triangulation**. Imagine that everyone in your Triangulation and every in the

veryone in your **Triangulation** and every in the shield up there in Adashi sits

by down holding the Triangulation, but it's not a tall one where everybody's standing up

that in your **Triangulation**, the three of you put your heads together and bend

bit into your **Triangulation**, while still keeping your appendages touching. Now, in this space

Page: 170



Bourgha Time Rip **Triangulation** that runs through our Universal Veca"s E-Umbi lock, they

Page: 175



blast through the **Triangulation**, through the E-Umbi Time rip and hit directly the

File : 2007_12TribesVol3_scan.pdf
Title : 12 Tribes Volume 3 transcript
Subject : 12 Tribes Vol Binder scan
Author : MCEO Freedom Teachings

Keywords:

Page: 12

literally a large **triangulation** of support energy. It is through this that the larger

Page: 29

There is a triangulation between F7, Omega Centauri, F3 which was Phantom Earth, and

they created a triangulation here that was meant to rapid activate this whole thing

Page: 57

be an outer triangle with 2 inner overlay triangles, as in Merkaba, all right.

2 inner overlay **triangles**, as in Merkaba, all right. The 3 outer triangles, if

The 3 outer **triangles**, if you want to choose the pointed one, the lead

wake the biggest triangle right, we have 6 people sitting in an outward facing

Page: 58

 $^{\begin{tabular}{l}{\overline{\psi}}\end{tabular}}$ of the main ${f triangle}$, denoted if you like 1, 2 and 3 or A,

activate the outer triangle. When we"ve got that going, all right, we will then

Page: 61

was about the Bourgha Triangulation that runs ... the one angle of the triangulation runs

angle of the triangulation runs from the Parallel Bourgha Matrix down on the Red

Page: 71

a set that **triangulate** through Mesa, Phoenix and Scottsdale. So the two sites are

Page: 73

valled the Bourgha triangulation from Wesadek into Wesedrak, and they are in the process

interfaced that whole **triangulation**, which means the Mica/Mecca network. When they took Wesedrak,

Page: 87

They"re like many triangles interlaced together all through. And their agenda is a little

Page: 98

we activated this **triangulation** that"s running off this space in the North Sea. This

Page: 106

here, these little **triangles**, there are 41ittle triangles. These two are a dotted line

there are 41ittle **triangles**. These two are a dotted line which means they"re of

Page: 129

for the Bourgha **Triangulation** in this solar system and in this galaxy, but in

They have a **triangulation** that runs down here. I don"t have it on this.

and these form **triangulations** that are all part of the Star of Solomon that

Page: 130

We"re showing the **triangulations**. Notice this. It goes up to Ruta, which is Ruta

here, there"s another **triangulation** that happens, that is called Rocky Point, Mexico. That is

and 15 Gate **Triangulations**. The one on top is the strongest So you have

three sets of **triangulations** that are the beginning activation of holding this. These are

Page: 164

Wumbi Time Rip **Triangulation** pulses. And she" They"re referring to the sun as "

File : 2008-01_EngagingLoadOutDiary_scan.pdf

Title : Engaging the Load-Out - Diary

: FOL "08 Engaging the Load-Out, the Last Ascension Cycle and the Gate of AshaLA - Workshop Diary Subject

: MCEO Freedom Teachings Author

Keywords:

Page: 3



was and the Bourgha triangulation) and how Team Aquafereion Indigo are assisting the Guardian

File : 2008-01_EngagingLoadOutWorkshopTranscript_scan.pdf

Title : Engaging the Load Out (workshop transcript)

Subject : Full transcript for FOL "08 workshop

Author : MCEO Freedom Teachings

Keywords:

Page: 51

called the Bourgha **Triangulation**, through a triangulation of energy that ran through the Bourgha

Triangulation, through a **triangulation** of energy that ran through the Bourgha Matrix, because these

Page: 85

with the Bourgha Triangulation that they"re driving against right now. Oh it"s quite the

Page: 95

聄 It was a **triangulation** in Paris, in Belgium I think Brussels, and up in

it created a **triangulation** of energy that controlled whole large portions, under the primarily

b to open this triangulation here between London, Dublin, and Amsterdam, and this is allowing

Page: 115

with the little triangles on it, yah. Copyright A"shavana & A"zahvana Deane, 2008, All

Page: 121

they were in **triangular** formation with the Prime Tone up on the top, and

File : 2008-08_Sliders1Diary_scan.pdf

Title : Sliders 1 - Diary

: Emerging from Darkness, Preparing the MIND for Slide - Workshop Diary Subject

: MCEO Freedom Teachings Author

Keywords:

Page: 3



blood/hypothalamus/pineal **triangulation** and anterior fontanel). After a tea/coffee/yummies break, some

: 2008-08_Sliders1_scan.pdf File Title : Sliders 1 - Supplement

: Emerging from Darkness, Preparing the Mind for Slide Introductory Atmic Body Training Subject

: MCEO Freedom Teachings Author

Keywords:

Page: 3



the "Pineal **Triangulation"** and passes up to DN-1 Ketheric Duct-4 Fontanel,

File : 2008-09_Sliders2_scan.pdf

Title : Sliders 2 - Handbook

Subject : Reclaiming the Vessel - Preparing the Body for Slide, Introductory Telluric

Body Training

Author : MCEO Freedom Teachings

Keywords:

Page: 13

to see its triangular form, with 2 heatdots as the "bottom feet" and

image of the **triangle** in the center point of your center view area, and

will dot of your triangular Tryne image. Place the 2 remaining words at the "

positions of the triang I e. You now have an "intention loaded" Tryne

File : 2009-01_FOLFloatingBuddhas_scan.pdf

Title : FOL "09 - Supplement

Subject

: Brave New World & the Floating Buddhas, The Treaty of Al-Ben"-Yhan, Being Buddha, Engaging YOUR Place of Power, Healing the Wounds of Time, Elemental Command Slider Teams & the 12:12 Aquai"-ah de So-La"-

RA LÚ"-na Transmissions

Author : MCEO Freedom Teachings

Keywords:

Page: 8

wof the Solomon-Triangle & Host Shield engage 1/3 activation. Mission Up-grade-

vof the Solomon-Triangle & Host Shield (expanding the Shield of Solomon "

: 2009-04 DrumsOfAquafereion scan.pdf File

Title : Drums of Aquafereion - Handbook

: Doorways Through Time and the Drums of Aquafereion Circle of Life Drum Circle Celebration Subject

: MCEO Freedom Teachings - Ashayana Deane Author

Keywords:

Page: 15

BeaST-666-Grid **Triangulation** and resultant "Omega Kill Code" act. 11/2-4/

 BeaST-666-Grid **Triangulation"**, Kryst-Grid Reishiac Record Interface in Amsterdam, Netherlands allows Earth"s

BeaST-666- Grid **Triangulation** & "Omega Kill Code" act. Prepares Net-Earth"s Shield

Page: 17

FL, Solomon"s Shield Triangle, Sha/a-13-Core-Gates AdorA & Carai-Peru &

FL, Solomon"s Shield **Triangl**e, Sha/a-13-Core-Gates AdorA & CaraiPeru, Sentine/s-

File : 2009-05_Sliders4Diary_scan.pdf

Title : Sliders 4 - Diary

Subject : The Call of Aurora, Probability Alignments and the Adjugate Bond

(Intermediate Atmic Ah-VE"-yas Body Training & Freeing the Mind for

Slide) - Workshop Diary

Author : MCEO Freedom Teachings

Keywords:

Page: 3

ॐ 3:3:3 **Triangulation** link between Aquinos/M31/Urtha- 3 and the Milky Way

- 333- Adjugate-9 **Triangulation"**) involved activating a specialized triangulation within the brain which will
- activating a specialized **triangulation** within the brain which will enable direct communication between us
- vof the special **Triangulation** in the brain. The Sunday workshop started at oo: 15

File : 2009-05_Sliders4Transcript_scan.pdf

Title : Sliders 4 (workshop transcript)
Subject : Transcript for Sliders 4 Workshop

Author : MCEO Freedom Teachings

Keywords:

Page: 55

something called the **Triangulation**, that we'll see a little later with this 333 alignment,

Page: 61

3:3:3 **Triangulation**, and that has to do with our brains as well.

Page: 63

there"s a particular **Triangulation** that needs to open in order to begin to make

Page: 69

it called? The **Triangulation?** I don"t even know. The Le-TeU"-A is part

a something-orother **Triangulation** that has to do with the natural interactions that are

maps where this **triangulation** is and what it"s about-that has to do with

Page: 74

3:3:3 **Triangulation**, which is the first activation that needs to take place.

Page: 75

to open this **Triangulation**, and this has to do with the 333 Triangulation. It's

with the 333 **Triangulation**. It"s not too hard to see because-when you see

here"s what that **Triangulation** is about in the Cosmos. Now first, here is the

b to create a Triangulation they can beam frequency through, from Urtha and the Solar

ware opening this **Triangulation**. That is the Triangulation that we saw in the brain

That is the **Triangulation** that we saw in the brain as well. It is

then Adjugate-9 **Triangulation**. That opens the link, and it begins. What these frequencies

Page: 78

pening of that **Triangulation**, the 333 Adjugate-9 Triangulation, to make the first part

🦥 333 Adjugate-9 **Triangulation**, to make the first part of the Crossover link. Try

Page: 104

both of these triangulated through our Meta-Galactic Core, which means they came through

Page: 105 we open this **triangulation** here. This is called the 3:3:3 Adjugate-9 $^{\triangleright}$ 3 Adjugate-9 **Triangulation**. There''s the Adjugate-9, and this is the 333. That''s by do with this triangulation as we progress through the maps to come. Next one Page: 108 they have little **triangulation** gates And this is where we get. .. we"ve been Page: 114 started opening the **Triangulation** that is the beginning of a vortex It"s not a yet it"s a **triangulation** of energy points that allow frequency from M-31 System Page: 116 that they can triangulate all the way through, get the Veca-5 Core, and because of this triangulation between Earth, AshaLA and its Parallel over in this system. Page: 117 wavoided is the triangulations that allow for this to happen. They can be avoided Page: 119 will create a triangulation that creates a big vortex that first allows these frequencies Page: 121 is a good triangle; that thing that looked like a little Eckasha looping around Here is our triangle that we started with. It's now turning that triangle into which makes in the property in the property of the property in had the other triangulation, the nasty one coming in from over here, there was Page: 122 also block the **triangulations** that go over into Parallel Earth, that allows that whole Page: 130 look at the triangulation that we opened in the first activation, and see what in relation to that triangle, on the larger maps of the Cosmos. So, we are Page: 131 this is the **triangulation** that we opened yesterday. And they are little points in

but through this **triangulation**. So, it actually tempers the mess that's usually coming in

Page: 133

will make the **triangulation** that"s already activated in The MCEO Freedom Teachings® Series

Page: 134

3-3 Alignment **triangulation** in your head. And then, ah OK. And then once
connect with the **triangulation**, and that"s when it turns it into a vortice. And

Page: 135

because of the **triangulation** set and because of the higher frequency, or the stronger

Page: 137

3-3-3 **Triangulation** that is in your head. So in a minute they

Page: 138

sense in my **triangulation** in the middle of my brain. See if you can
too that the **triangulation** inside around your pineal is now glowing with like indigo
intense in the **triangulation**. There"s going to be a little flash point where it,
it, where the **triangulation** kind of popflashes And at that point, and it will
building in that **triangulation**. It is almost like watching electricity run through a triangular-

vun through a triangular-shaped circuit, and it"s getting stronger and stronger every time

w up around that triangulation. OK and now inhale and hold for a moment And

we exhale the triangulation is going to pop and become the Ma-Sha Vortice,

File : <u>2009-05_Sliders4_scan.pdf</u>

Title : Sliders 4 - Handbook

: The Call of Aurora Probability Alignments & The Adjugate Bond, Intermediate Atmic / Ah-VE"-yas Body Training Subject

: MCEO Freedom Teachings Author

Keywords:

Page: 18

, I J Triangulation \~~~~- Essential Alignment Great Crossover Host Activation-1 4/12

SL·9) **Triangulation**. Probability Maps of Our Local Universe The "333" Alignment

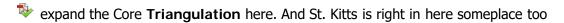
File : 2009-10_Sliders6Transcript_scan.pdf

Title : Sliders 6 (workshop transcript)
Subject : Transcript for Sliders 6 workshop

Author : MCEO Freedom Teachings

Keywords:

Page: 88



Page: 100

ware like 2 triangle based pyramids running through each other. And one is supposed

File : 2009-10 Sliders6 scan.pdf

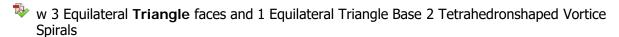
Title : Sliders 6 - Handbook

: The Arc of the Covenant, Sphere of Destiny & the Stairway to Heaven, Engaging the Spirit for Slide Intermediate Level Subject

: MCEO Freedom Teachings Author

Keywords:

Page: 28



was and 1 Equilateral **Triangle** Base 2 Tetrahedronshaped Vortice Spirals form the "Star Tetrahedron"

File : 2009_Summary2_scan.pdf

Title : Summary 2

: Introductory Topic Summary 2, Contemporary Origins and Evolution of the MCEO Teachings Subject

: MCEO Freedom Teachings - Ashayana Deane Author

Keywords:

Page: 8



weach with a triangular base: one pyramidal-vortex is in the "point-up"

File : 2010-01_FOL10_scan.pdf Title : FOL 2010 - Handbook

: AmorAea KRYSTHL Temples, the Monadic Passage, and Galactic Spiral Alignments Aquafereion Shield Stardust Blue Transharmonic AmorAea Merkaba Activation 1 Subject

: MCEO Freedom Teachings - Ashayana Deane Author

Keywords:

Page: 18



& A Deane **TriangukIm** And Ill Reference excerpts © Heather Couper and Nigel Henbest,

File : <u>2010-04_CamelotInterview_scan.pdf</u>

Title : Camelot Interview - Handbook

Subject : Diagram pack for Camelot Interview

Author : MCEO Freedom Teachings - Ashayana Deane

Keywords:

Page: 13

of "Galaxies" Triangulum And Ill ,/ (Local) Reference excerpts © Heather Couper

Page: 24

- w 3 Equilateral **Triangle** faces and 1 Equilateral Triangle Base 2 Tetrahedronshaped Vortice Spirals
- and 1 Equilateral **Triangle** Base 2 Tetrahedronshaped Vortice Spirals form the "Star Tetrahedron"

Page: 25

- has 3 Equilateral **Triangle** faces and one Equilateral Triangle Base 2 Tetrahedronshaped Vortice Spirals
- and one Equilateral **Triangle** Base 2 Tetrahedronshaped Vortice Spirals form the "Star_____., Tetrahedron"

Page: 63

whol: " red triangle ~~ =~~=""ir~~=botdef (9.W<.176S) SGS-4

File : <u>2010-04_SpiralsOfCreation_scan.pdf</u>

Title : Spirals of Creation - Handbook

Subject : Spiral Math, comparing KRYSTic and Metatronic, Fibonacci, Fib-of-NO-chi

Author : MCEO Freedom Teachings - Kathara Team

Keywords:

Page: 34

2-dimensional uniform triangles and nest them completely within each other so that the

within the next **triangle** size up we get an arrangement as illustrated in the

vover. The red triangle and its bounding circle sit completely within the blue triangle,

within the blue **triangl**e, which is the next size up. This means that the

that the red **triangle** can rotate completely and freely within the blue triangle. It

within the blue **triangle**. It is not constrained. The minimum size ratio to achieve

that the blue **triangle** is exactly twice the size of the red one. Likewise

get the next **triangle** that would freely contain the blue one we increase its

w up on the triangles and rotate them we get the Merkaba Star illustrated above.

this case the **triangle** is replaced by a tetrahedron. Just as the uniform (

wuniform (equilateral) triangle is one of the simplest 20 shapes the tetrahedron is

File : 2010-05_Sliders7_scan.pdf

Title : Sliders 7 - Handbook

Subject : The Lands of Wha Mirror Mapping, the 3 Paths of the KRYST and the Wha-

YA-yas Masha-yah-hana Adashi Adepts

Author : MCEO Freedom Teachings

Keywords:

Page: 13

the 3-point triangulation of the 2 Wha Spark points on the mirror plane

points of the **triangulation**. v) Return to normal breathing and notice that the Orb

points, forming a **triangulation** of Orb Flow between the 3 points. vi) Use the

"Wha Field **Triangulation**" suddenly "shuts off and disappears," then a sudden "

entire Wha Field **Triangulation** imagery "pops back on" in 3-Dimensional form to

Page: 16

Wha Spark **Triangulation"** The room or space you are in Step 9: The

File : 2010-08_Sliders8_scan.pdf

Title : Sliders 8 - Handbook

Subject : Awake, Aware, and ALIVE in the Lands of Aah, The Sea of Ah-Yah, Eternal

Stream of Ah-Yah-YA the Covenant of Ah-Yah-Rhu and Eternal Dream

Fields of the ONE, Preparing the Body for Slide - Advanced Level

Author : MCEO Freedom Teachings

Keywords:

Page: 20

estakh'i Wormhole **Triangulation** activation); cumulatively, the —Opening of Earth's Akashic Record/

Page: 21

- BeaST-666-Grid Triangulation and resultant —Omega Kill Code|| activation. 12 Tribes-Class-
- BeaST-666-Grid **Triangulation**. Kryst-Grid Reishiac Record Interface in Amsterdam, Netherlands allows Earth'
- BeaST-666-Grid **Triangulation** & —Omega Kill Code|| activation. Prepares NET-Earth's

Page: 22

Facilities 6-6 BeaST Triangulation, Procyak False-Memory Matrix, Bloom of Doom, Black Cube Matrix

Page: 23

Kitts), the Bourgha **Triangulation**, Omega Kill-Code, the Folds of Creation (1. Ma-

Page: 27

Solomon's Shield **Triangl**e, Shala-13-Core-Gates AdorA & Caral-Peru & Sentinels-

Page: 28

Solomon's Shield **Triangle**, Shala-13-Core-Gates AdorA & Caral-Peru, Sentinels-1/

Page: 30

- 333/Adjugate-9 **Triangulation**, and resultant opening of the Tri-Universal —Mashaya-Hana
- ₹ 333/Adjugate-9 **Triangulation** of the —6-3-3-3 Great Crossover Essential
- 333/Adjugate-9- **Triangulation** Brain Interface * 82%-Light Quotient Ah-JhU-na' Transmission

File : 2011-04_APINSystems_scan.pdf

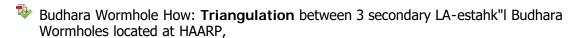
Title : APIN Systems - Handbook

Subject : Historical Overview, Nibiruian Crystal Temple Bases, Wormholes

Author : MCEO Freedom Teachings - Kathara Team

Keywords:

Page: 20



venter of the triangulation. When: Activated May 27, 2004 Why: To link the Budhara

File : 2012-01_Sliders12Pt1_scan.pdf : Sliders 12 Part 1 - Handbook Title

: Externalization of the KRYST, Secrets of the Tan-Tri-A"Jha, The 7 Suns of Cos-MA-yah, Keys of Aden, Budding of the Lotus Seed and Plasma Body Subject

Initiation

: MCEO Freedom Teachings Author

Keywords:

Page: 50



www... Prism, (triangulation of Krysted Light- plasmas) Un Krystallo Dha- Rha"- DE.

File : 2012-04_Sliders12Pt2_scan.pdf Title : Sliders 12 Part 2 - Handbook

Subject

: Externalization of the KRYST, Secrets of the Tan-Tri-A"Jha, Dueling Plasmas, the 15th Bridge, Myotic Awakening, the 7 Stands of the KRYST-Host Fail Safe & Fail Safe Stand 2

: MCEO Freedom Teachings Author

Keywords:

Page: 10



Salaxy" (Metagalaxy) Triangulum And Ill Heather Couper and Nigel Henbest, OK Space Encyclopedia

Page: 26



The Myotic Chambers triangulate (forming the shape of a "ray" within the

File : 2012-05_DanceOfLilaTranscript_scan.pdf

Title : Pillar of Peace Workshop transcript

Subject : Full workshop transcript

: ARhAyas Productions - E"Asha Ashayana ARhAyas Author

Keywords:

Page: 97



this whole like **triangulation** all in through here. It was like Whoa I Cool

File : 2012_MCEOarticles_scan.pdf

Title : MCEO Articles

Subject : Compilation of Articles publically avaiable from the MCEO

: MCEO Freedom Teachings Author

Keywords:

Page: 96



the "Adhrana triangulation". These are listed in Phase 2 and Further Phase 2

Page: 98



b of the Bermuda Triangle, HAARP, Montauk Project, Wing makers Site, the Philadelphia Experiment, the

File : 2013-05_WatersOfE-LAi-sa_scan.pdf Title : The Waters of E-LAi-sa - Handbook

: Tan-Tri-A"ra Chismatic Self-Healing Level 2, The E-LAi-sian Seal and the 8-step E-LAi-sian Encoding Process Subject

: ARhAyas Productions, E"Asha Ashayana Author

Keywords:

Page: 36

in a "triangular configuration" while simultaneously "braiding" their 3 axon-strands around

Page: 37

the 3 outer triangulating tryptophasic neurons of the Neuronal Cluster Blueprint. As the 5th

File : 2013_04_ELAiSaAwakening-PrayerSequence_scan.pdf

: E"LAi-sa AL-Hum-Bhra Aquareion KRYSTHL River Prayer and Invocation Title : of the E"LAi-sa Silver Seed Councils & GA-AMCC-MCEO for Silver Seed KRYSTHL River Plasma Host Activation & Amplification Subject

: AhRAyas Productions Author

Keywords:

Page: 6



🦥 Prism, (triangulation of Krysted Light- plasmas) Un Krystallo Dha- Rha" -

File : 2013_04_ELAiSaAwakening_Handbook_scan.pdf

Title : E-LAi-Sa Awakening - Handbook

Subject : The Indelible KRYST Code & Chismatic Self-Healing Level 1

Author : ARhAyas Productions - E"Asha Ashayana

Keywords:

Page: 94

vredit Tantrums Threats **Triangulation** Tricks Two-faced ness ~ 75 Things Narcissists Don"t

Page: 113

www.... Prism, (triangulation of Krysted Light- plasmas) Un Krystallo Dha - Rha

File : 2014-04_ShiftMasters1_scan.pdf

Title : Tan-Tri-Ahura Teachings $^{\mathsf{TM}}$ ShiftMasters $^{\mathsf{TM}}$ Course-1

Subject:

: (C)2014 E"Asha Ashayana Author

Keywords:

Page: 111



www.... Prism, (triangulation of Krysted light- plasmas) Un Krystallo Dha- Rha"- DE

File : 2016-03_KDDL2_scan.pdf

Title : Arhayas Productions KDDL2 Hand Book

Subject :

Author : (C)2015 E"Asha A. Arhayas

Keywords:

Page: 39

■ red triangle Furlhor information foond in: Vova!lor.; Volume I (W21B).

<section-header> Btdhara WoaM® **Triang1laOOn** Ad. May 2004 Heflaro CA. W\$, ∼R::∼fk"!"i∼:.

oenter of the triangulation (146.7W, 35.2N) 11 Mcbaei=Macy Tumst]es Map Relerence

File : 2016-09_QuickCheckIn_scan.pdf

Title : Quick Check-in (update during pause in KDDL workshop)

: Additional information contemporaneous with the Note(s) about the 5th Anniversay of Fail Safe Activation Subject

: ARhAyas Productions Author

Keywords:

Page: 2



& M33 (**Triangulum** galaxy) Transposition Passage, the 5 Essential Essences of the Rainbow